

### **CNMC Goldmine Holdings Limited** 1H2023 Results Briefing

### 14 August 2023

(These presentation slides are available on the Company's corporate website www.cnmc.com.hk and SGXNet)



### Agenda

### IH2023 Financial Highlights

- Base metals
- Gold

# Growth Strategies Outlook Q&A Session

This announcement has been reviewed by the Company's Sponsor, PrimePartners Corporate Finance Pte. Ltd. (the "Sponsor"). It has not been examined or approved by the Singapore Exchange Securities Trading Limited (the "Exchange") and the Exchange assumes no responsibility for the contents of this document, including the correctness of any of the statements or opinions made or reports contained in this document.

The Sponsor has also not drawn on any specific technical expertise in its review of this announcement.

The contact person for the Sponsor is Ms Lim Hui Ling, 16 Collyer Quay, #10-00 Collyer Quay Centre, Singapore 049318, sponsorship@ppcf.com.sg

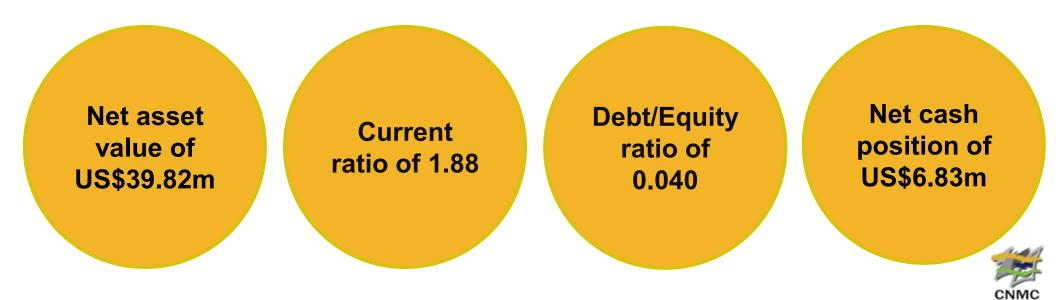


# 1H2023 Financial Highlights

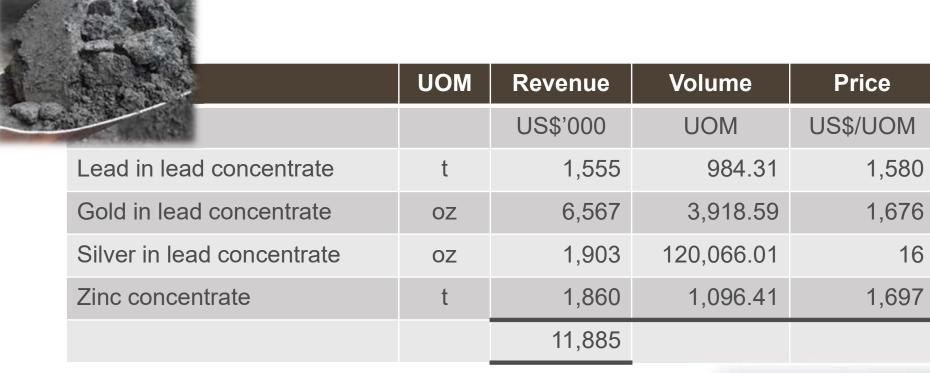
# **1H2023 Financial Highlights**

Income Statement	1H2023	1H2022	Change
Revenue (USD mil)	26.23	13.94	88%
Profit before tax (USD mil)	3.27	0.70	367%
Net profit (USD mil)	2.13	0.15	N.M.
Net profit margin (%)	8.1	1.1	7.0
Earnings per share (US cents)	0.42	0.02	N.M.
Earnings per share (SG cents)	0.56	0.03	N.M.

N.M. - Not Meaningful



### 1H2023 Revenue - Base Metals



UOM: Unit of Measurement t: Tonnes oz: Ounces

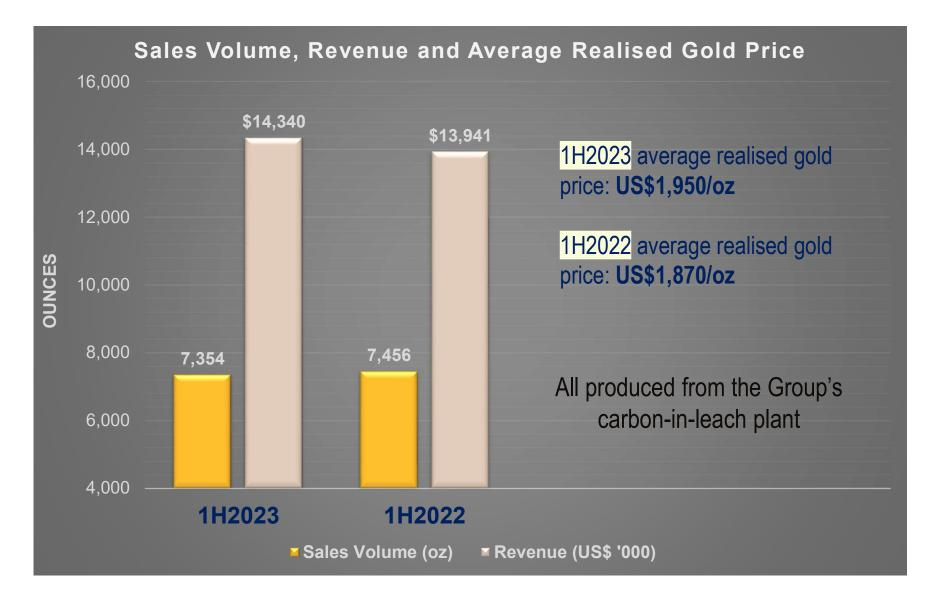




All base-metal concentrate are produced from the Group's flotation plant, which started operating in 2022



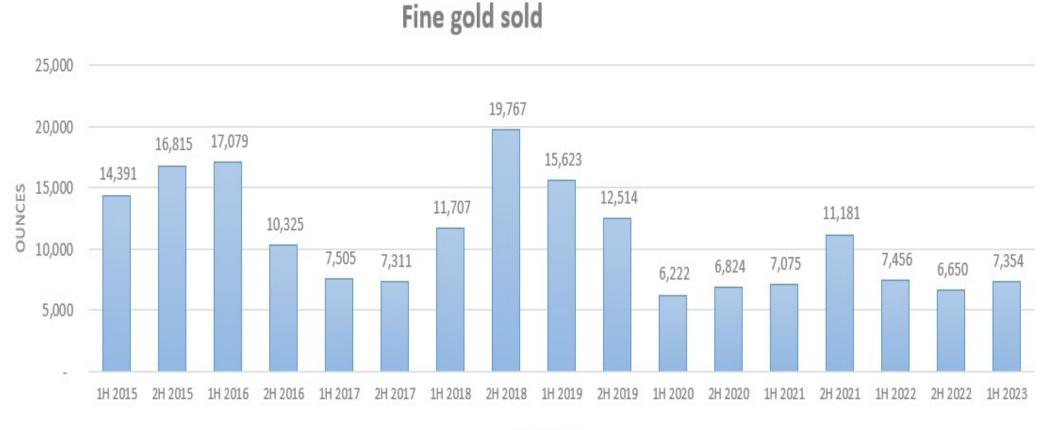
### 1H2023 Revenue - Gold



Revenue up 3% as higher average realised gold price offset lower sales volume



### **Half-yearly Gold Production Volume**



Ounces sold



### Analysis of All-In Costs for Gold Production

	US\$ / gold ounce sold					
	1H2023	1H2022	Change (%)			
Sales volume of fine gold (ounces)	7,354.30	7,455.66	(1.4)			
Mining related costs	792	613	29.2			
Royalty and tribute expenses	251	254	(1.2)			
Adjusted operating costs	1,043	867	20.3			
General and administrative costs	257	231	11.3			
Capital expenditure	61	46	32.6			
All-in sustaining costs	1,361	1,144	19.0			
Capital exploration (non-sustaining)	7	21	(66.7)			
Capital expenditure (non-sustaining)	47	115	(59.1)			
All-in costs	1,415	1,280	10.5			



### 1H2023 Revenue – Gold and Base Metals

	UOM	1H 2023			1H 2022			Movement		
		Revenue US\$'000	Volume UOM	Price US\$/UOM	Revenue US\$'000	Volume UOM	Price US\$/UOM	Revenue	Volume	Price
Gold	OZ	14,340	7,354.30	1,950	13,941	7,455.66	1,870	3%	-1%	4%
Lead in lead concentrate	t	1,555	984.31	1,580	-	-	-	100%	100%	100%
Gold in lead concentrate	OZ	6,567	3,918.59	1,676	-	-	-	100%	100%	100%
Silver in lead concentrate	OZ	1,903	120,066.01	16	-	-	-	100%	100%	100%
Zinc concentrate	t	1,860	1,096.41	1,697	-	_	-	100%	100%	100%
		26,225			13,941					
Gold equivalent ounces <sup>1</sup>		26,225	13,448.88	1,950	13,941	7,455.66	1,870	88%	80%	4%

#### **UOM:** Unit of Measurement

T: Tonnes

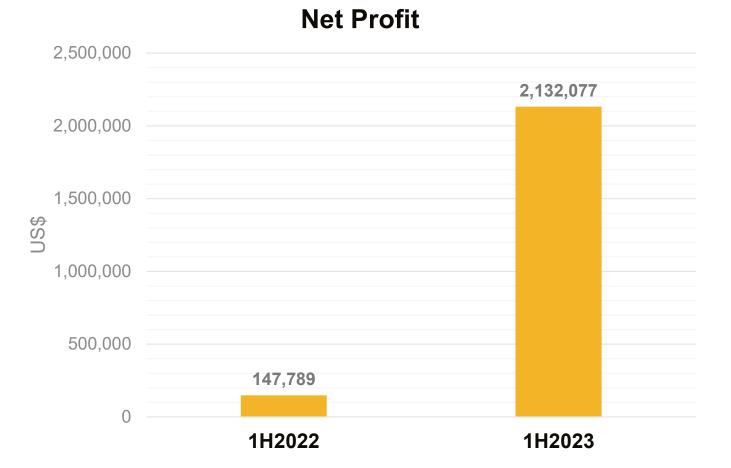
#### Oz: Ounces

<sup>1</sup> Gold Equivalent Ounces ("GEO"), which are provided to assist the reader, are based on the price assumption, by referencing the average realised gold price during the period. The GEO formula = "Total Revenue" divided by " realised average selling price for gold"

- Base metals concentrate accounted for over 45% or US\$11.89 million of revenue for 1H2023
- 1H2023 revenue of US\$26.23 million has exceeded total revenue of US\$25.60 million for the whole of FY2022



# 1H2023 Net Profit



Net profit of US\$2.13 million in 1H2023 vs US\$0.15 million in 1H2022 mainly due to maiden revenue from base metals and higher gold prices







# **Growth Initiatives For Sokor**

### Further boost gold production

- Construction of two additional underground gold mining facilities is underway
- One is expected to be ready later this year; the other should come on stream in 2024 barring any unforeseen circumstances
- Both facilities will enable the extraction of more higher-grade gold ore to support current operations







# **Growth Initiatives For Sokor**

### Ramp up production of base metals

- Working with engineers to explore the feasibility to expand the production capacity of the flotation plant beyond the current production capacity of about 550 tonnes of base-metal ore a day
- Contributions from base metals can help mitigate any volatility in earnings from gold sales





# **Growth Initiatives For Sokor**

### **Tighter cost controls**

- Using more energy-efficient power generators in attempt to reduce fuel consumption and carbon emissions
- Reducing fuel usage may help lower site and factory expenses, which are currently one of the biggest cost item for the Group







### **Outlook**

- Gold prices have generally been resilient so far this year (even going above US\$2,000 an ounce on a few occasions)
- US central bank last raised interest rates on 26 July 2023 and now appears to be less determined than at the start of the year to hike rates further given the slowdown in US inflation in recent months. This is expected to bode well for gold prices in the foreseeable future







### Disclaimer

The materials used herein and this presentation (collectively, the "Presentation") have been prepared by CNMC Goldmine Holdings Limited ("CNMC") solely for use at the presentation to be made to qualified investors and investment professionals. By viewing the Presentation, or by reading the materials used at the Presentation, you agree to be bound by the following limitations:

- The Presentation is strictly confidential and may not be copied, published, distributed or transmitted or disclosed by recipients to third parties.
- The Presentation does not constitute or form part of any offer or invitation to sell or issue, or any solicitation of any offer to purchase or subscribe for, any securities or an inducement to enter into any investment activity, nor shall any part or all of the Presentation form the basis of, or be relied on in connection with, any contract or investment decision in relation to any securities.
- The Presentation contains forward-looking statements based on the currently held beliefs and assumptions of the management
  of the Company, which are expressed in good faith and, in our opinion, reasonable. Forward-looking statements involve known
  and unknown risks, uncertainties and other factors, which may cause the actual results, financial condition, performance, or
  achievements of the Company or industry results, to differ materially from the results, financial condition, performance or
  achievements expressed or implied by such forward-looking statements. Given these risks, uncertainties and other factors,
  viewers of the Presentation are cautioned not to place undue reliance on these forward-looking statements.
- The Presentation is only directed at qualified investors and investment professionals and other persons should not rely on or act upon the Presentation or any of its contents.
- The Presentation does not constitute a recommendation regarding the securities of the Company. By attending this presentation you acknowledge that you will be solely responsible for your own assessment of the market and the market position of the Company and that you will conduct your own analysis and be solely responsible for forming your own view of the potential future performance of the business of the Company.
- The Presentation reflects the affairs of the Company as at the date it is presented to the investors. Any further discussions of the Company or any of their respective affiliates with any of the recipients shall not, under any circumstances, create any implication that there has been no change in the affairs of the Company since such date.



# Thank You

Media and Investor Contact

Frankie Ho M: 9858 7990 Email: frankie@outreachcomms.com

